Customer Solutions

Authentication and Authorization Quick Start Guide

First-time User Log In

Customer Solutions Digital Platform log-in process has been improved with an authentication and authorization interface for all users. It requires access to a valid email address and inbox while following the steps.



Invitation

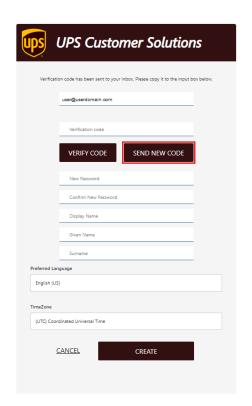
Once you receive the kickoff email with a redeemable invitation. Click on the Redeem Invitation on the UPS welcome email that reads "UPS do not reply" in the header.



Sign up now
Click on Sign up now link from the login landing page.




Verification Code
Enter your email address and click Send
Verification Code.





Verification code

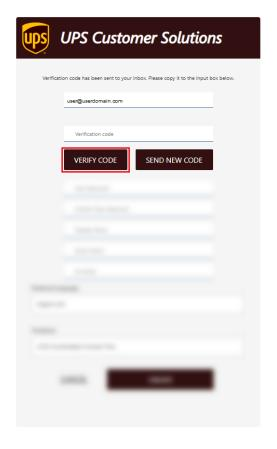
You will receive an email from Microsoft on behalf of UPS b2c. This email shows a code to be used on the login screen to verify your identity.





Verify Code

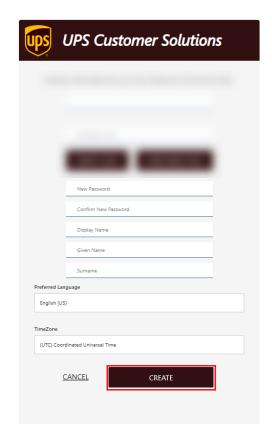
Enter the verification code and click Verify Code.





User Identity information

Enter a new password, confirm it, and enter your personal information including preferred language and time zone Click Create.



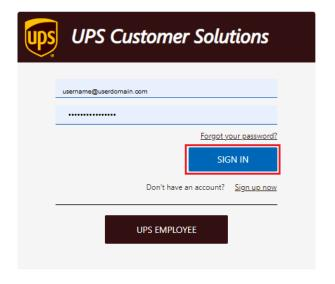


Congrats, you are now a user of the Customer Solutions Digital Platform!

You can now access the affiliated solutions page. Use your email address and created password to log in.



Keep your ID and password information secured.





If you have any difficulties or questions, contact UPS® Customer Solutions at psisupport@ups.com.